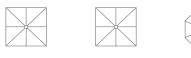


## AMALFI

Amalfi is the perfect intermediate, scaled to fit both smaller to large scale areas. A design that spreads a luxurious appearance and gives the ultimate feeling of comfort. A strong umbrella, developed to withstand inclement weather conditions and a perfect fit for any allround use. Amalfi shows very slim, elegant lines and fits seamlessly into the design of modern urban landscapes, leisure resorts and private homes.



300 x 300 cm

250 x 250 cm

ø 300 cm

Full aluminium frame.

 $\checkmark$ 

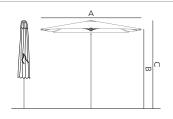
frame ø 40 mm, 1.6″

FRAME	Mid pole umbrella, ø 40 mm, 1.6″. Pole & ribs are aluminium powder coated.
CANOPY	270g/m², 100% solution dyed acrylic.
TILT & ROTATION	Not applicable.
WIND SPEED	39 km/h, 24.2 mph - Maximum wind speed to which the umbrella may be exposed.



FRAME								
A01 white	A03 linen	<b>A12</b> alu teak	A30 anthracite	A32 black				
CANOPY								
C001 natural	C010 latte	C101 cloud	C106 gris nature	C204 night	C208 black	C211 steel	C212 gasoline	C301 taupe

250 X 250 CM	Weight net	Weight gross	Packaging CBM / CCF	
UMAMA UMBRELLA FRAME & CANOPY	15 kg - 33.1 lbs	18 kg - 39.7 lbs	245 x 23 x 25 cm, 0.13 cbm	

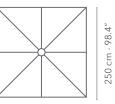


C304 walnut

250 X 250 CM

A	250 cm - 98.4"
В	216 cm - 85"
С	250 cm - 98.4"

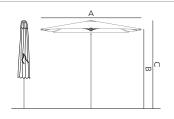






FRAME								
A01 white	A03 linen	A12 alu teak	A30 anthracite	A32 black				
CANOPY								
C001	C010	C101	C106	C204	C208	C211	C212	C301
natural	latte	cloud	gris nature	night	black	steel	gasoline	taupe

300 X 300 CM	Weight net	Weight gross	Packaging CBM / CCF	
UMAMA UMBRELLA FRAME & CANOPY	16 kg - 35.2 lbs	18 kg - 39.2 lbs	245 x 23 x 23 cm, 0.13 cbm	

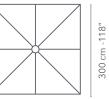


C304 walnut

300 X 300 CM

А	300 cm - 118.1"
В	216 cm - 85"
С	250 cm - 98.4"








### 300 X 300 CM

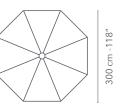
FRAME								
A01	A03	A12	A30	A32				
white	linen	alu teak	anthracite	black				
CANOPY								
	and the second se	and the second se						
C001	C010	C101	C106	C204	C208	C211	C212	C301
natural	latte	cloud	gris nature	night	black	steel	gasoline	taupe

Ø 300 CM	Weight net	Weight gross	Packaging CBM / CCF	
UMAMA UMBRELLA FRAME & CANOPY	16 kg - 35.2 lbs	18 kg - 39.2 lbs	245 x 23 x 23 cm, 0.13 cbm	



C304 walnut

А	300 cm - 118.1"
В	216 cm - 85"
С	250 cm - 98.4"





## ø 300 CM

## BASES

ELBA MEDIUM	Weight net	Weight gross	Packaging CBM / CCF		
UBELB-44-S01 BASE white					54.5 x 54.5 x 1.8 cm
UBELB-44-S03 BASE linen	44 kg - 97 lbs	46 kg - 101 lbs	77.5 x 65 x 11.5 cm	* 3	tube: ø 55 mm, 2.2″ adaptor ring: ø 40 mm, 1.6″
UBELB-44-S31 BASE charcoal					metallised & powder coated steel
				3	including wheels
				3 Y	
LUCCA HEAVY	Weight net	Weight gross	Packaging CBM / CCF		
UBLUC-60-B01 BASE white				- H <b>e</b>	59 x 59 x 8 cm
UBLUC-60-B03 BASE linen	60 kg - 132.3 lbs	65 kg - 143.3 lbs	71.5 x 60 x 10 cm		tube: ø 61 mm, 2.4"
		0		e	quick release system
UBLUC-60-B30 BASE anthracite					robust and long-lasting, resistant to frost and heat
UALUC-WHE.60 WHEELS	3 kg - 6.6 lbs	4 kg - 8.8 lbs			
					10 10 10 10 10 10 10 10 10 10 10 10 10 1
				_	

IN GROUI	ND BASE	Weight net	Weight gross	Packaging CBM / CCF			
IGB-MP-SM		2.7 kg - 5.9 lbs	2.9 kg - 6.4 lbs	ø 11.5 x 62 cm	92.5 x 92.5 x 5 cm		
						36.4 x 36.4 x 2"	
					11	aluminium	

## PROTECTION & LUNA LED LIGHT

#### **PROTECTION COVER**

We suggest to always use the protection cover to protect your outdoor umbrella from poor weather conditions or when not in use during the summer. The stain resistant and water repellent cover will extend their life for you to enjoy your umbrella whenever you like.

To enhance the durability and appearance, we recommend following our care instructions regularly.

Ref.	Colour	Swatch	About this fabric
X75	Grey		100% solution dyed polyester with PU coating



#### LUNA LED LIGHT

You create a warm glow by adding this outdoor umbrella light to the built-in holder on the frame. Luna LED light is wireless with 16 LEDs and gives a warm colour. Using the BT speaker, the module will play music for six to ten hours.

Colour: grey Light: LED warm light



## MAINTENANCE

#### MAINTENANCE

To enhance the durability and appearance, we recommend following our care instructions regularly.

The umbrella should never be used in strong wind or rainy conditions. An open umbrella should never be left unattended. The umbrella should be protected against blurring or damage by using its protection cover. The protection cover can be placed over the umbrella and pole. Store the umbrella in a dry place when not in use.

Before use, you can apply an invisible film to make the canopy stain and water repellent by using a textile protector. Clean the aluminium frame with a damp cloth, mild soap and water. Do not use any sharp tool to avoid scratches. You can maintain and clean your canopy by following a few simple steps:

- · Brush off loose dirt before it becomes embedded in the fabric.
- · Hose down.
- · Spot clean soon after stains occur with water and mild soap or textile cleaner (no detergents). Use a soft bristle brush to clean.
- · Allow soap to soak in.
- · Rinse thoroughly.
- · Always let the canopy air dry completely before storing or covering.

Machine wash in cold water. Depending on wash load size, use normal amounts of mild laundry detergent and add 1 cup of bleach. Allow fabric to air dry.



#### Maintenance set: 2 scrubbing sets

3 application cloths Textile protector 750 ml Textile cleaner 750 ml



# MADE FOR **SHADE** & **OUTDOOR LIVING.**

www.jardinico.com